

# MINISTRY OF EDUCATION PRIMARY ENGAGEMENT PROGRAMME GRADE ONE WORKSHEET SUBJECT: MATHEMATICS

LESSON: 4 WEEK 1

**TOPIC: ADDITION AND SUBTRACTION** 

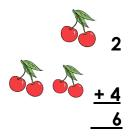
$\overline{\mathbf{x}}$	<del></del>	
this was the	 L	
	 1-4-1-1	

#### TIPS:

When we add we **get more**. The plus sign is used to add **+**.


When we subtract we get less. The minus sign is used to subtract -.

PRACTICE EXAMPLE: Count, add and write the number

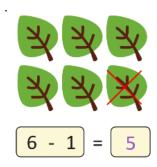


#### ON YOUR OWN

Count, add and write the number



## **PRACTICE EXAMPLE: Subtract the quantities**



### ON YOUR OWN

## Subtract the following quantities below

